Shaheed Mahendra Karma Vishwavidyalaya

Bastar, Jagdalpur, Chhattisgarh

SMKV - Website Explanation

You can login to this website in three Modules.

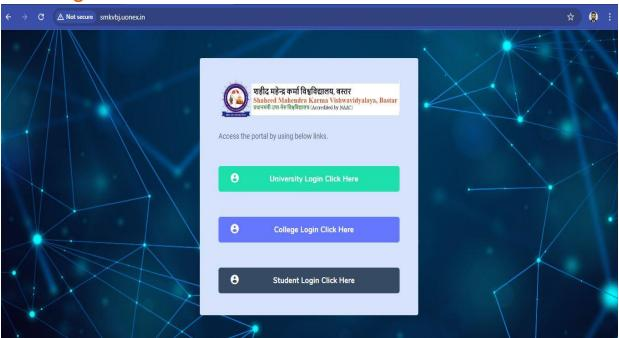
- 1. Student Login
- 2. College Login
- 3. University Login

Student-Login

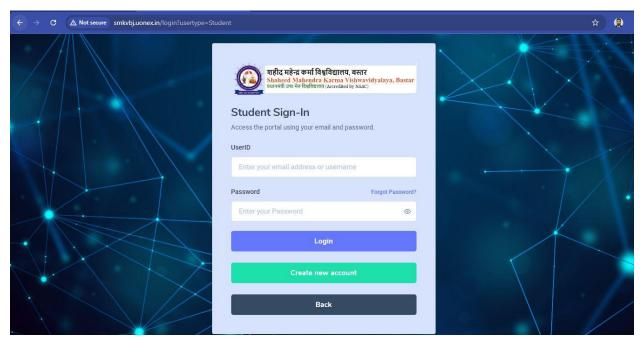
Online Application Form:

- ✓ University will publish the admission notification in the University Portal
- ✓ Student click the URI login to https://smkvbj.uonex.in

Main Page:



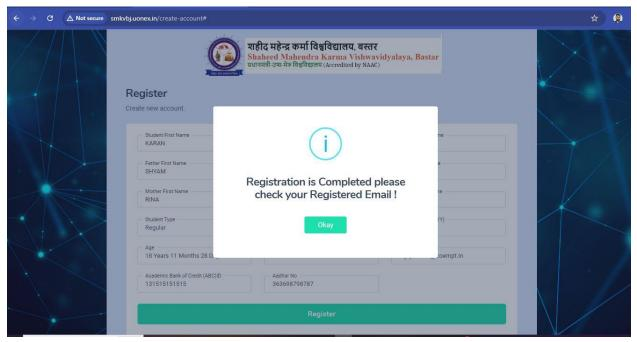
1. Student click the [Student login click here] Button.



2. New Student click the [Create New Account] Button.



3. New Student Fill The Registration Form Then Click The Register Button.

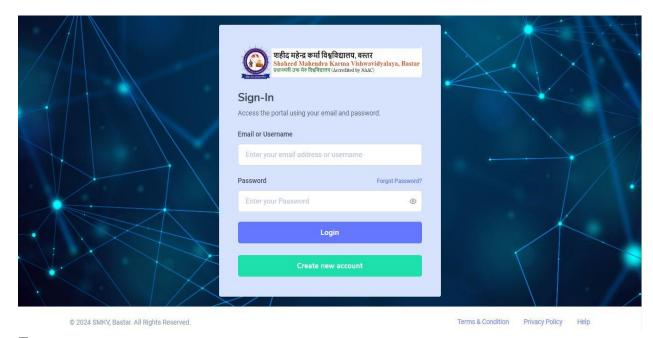


- **4.** Click [Registration is Completed Please Check Your Registered Email] Okay Button.
- 5. Check Your Email.

44



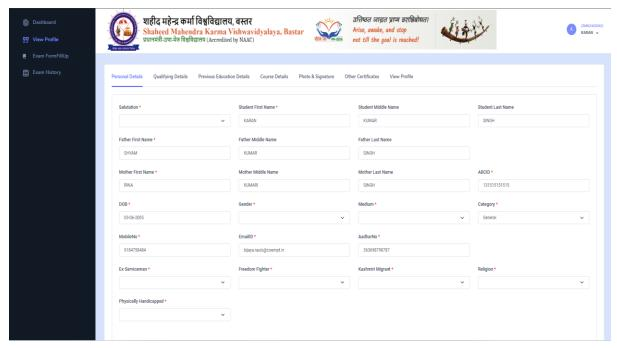
6. You Can See here Website Link and Your User ID And Password.



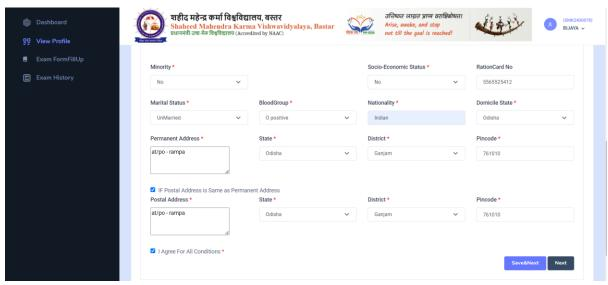
7. Put Here Your User Id and Password Then Click [Login] Button.



- 8. Student can see here all Activity in Dash Board.
- 9. Click on View Profile.



10. Fill The Personal Details.



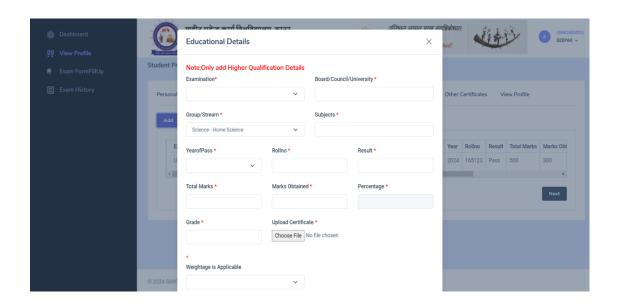
11. After Filling Personal Details Click [Save & Next] Button.



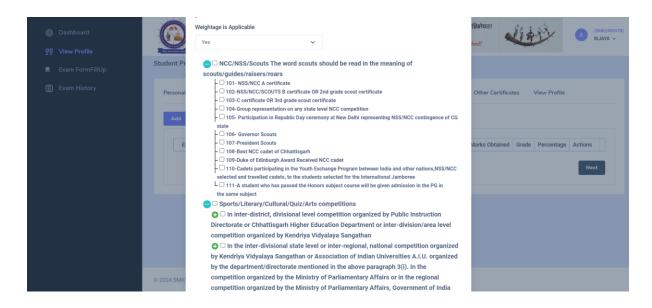
12. Click Qualifying Details.

Note: Only Add Higher Qualification Details.

13.Click Add Button.

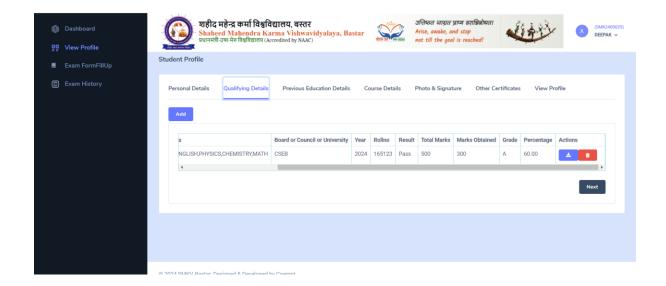


14.Fill All Higher Qualification Details.



15. If you Have Weightage is Applicable Click The Check Boox Option

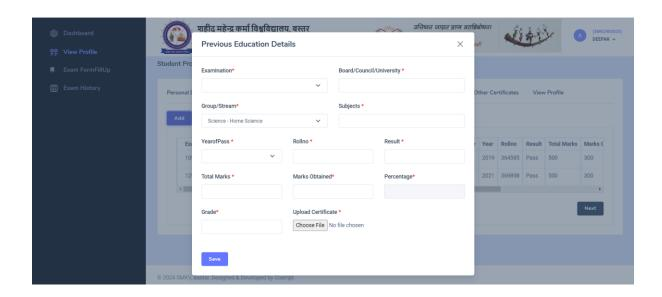




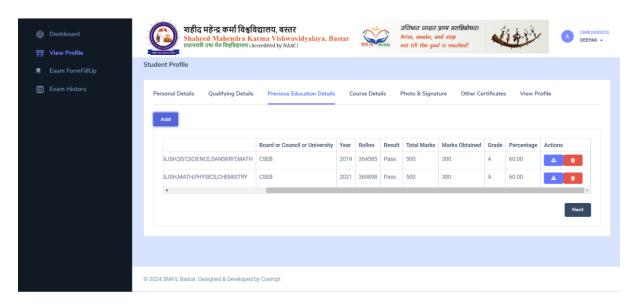
16. Click Previous Education Details.

Note: Only Add Previous Education Details.

17.Click Add Button.



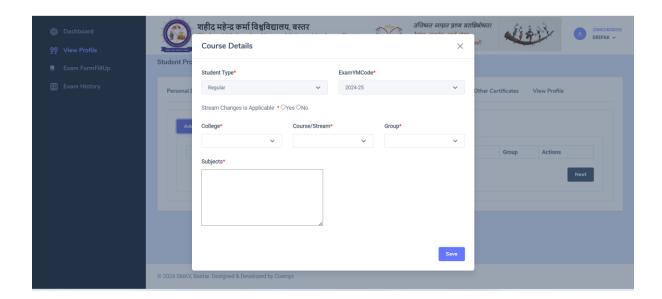
After Adding The Previous Education Details

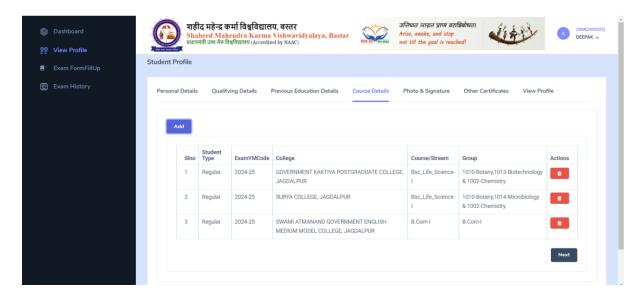


18. Click Course Details.

Note: Here We Can Apply Three College And Three Courses.

19.Click Add Button.





20.Click Photo & Signature.

Note: Here We Can Upload The Student Photo And Signature.

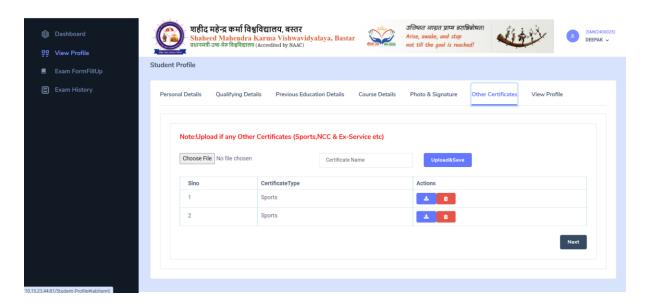
21.Click Save & Next Button.



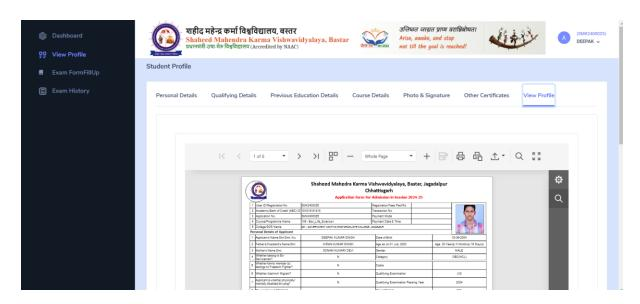
22. Click Other Certificates.

Note: Here We Can Upload Other Certificates (Sports, NCC & Ex-Service etc).

23.Next Button.



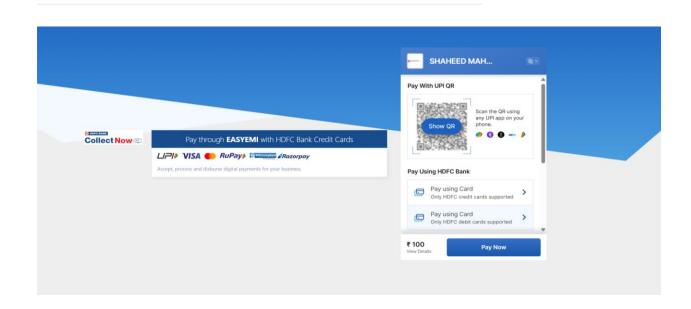
24.Click ViewProfile.





25.After Complete The Registration Form You Need To Click Pay & Submit Button.





26.After Complete You Are Payment Download The Application Form Click Here For Download the Application.

